
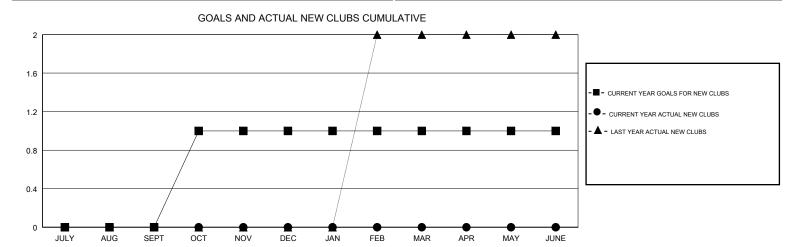


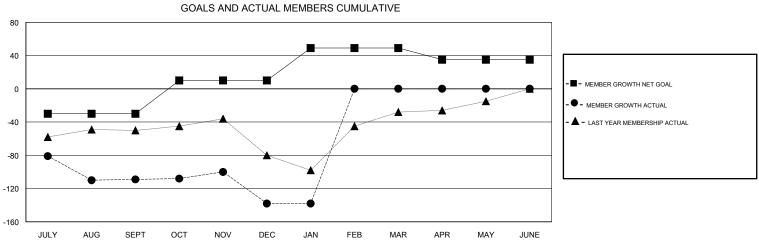
MONTHLY MEMBERSHIP PROGRESS REPORT

District 2 X1

Results as of: 01/31/2018







DROPPED CLUBS: 5 DROPPED MEMBERS		36 CLUBS OF 62 ADDED 1 OR MORE NEW MEMBERS	GENDER DISTRIBUTION MALE 1,173 (67.38%) FEMALE 568 (32.62%) Women Percentage Fiscal Year Goal: 40%	
DECEASED	13	CLICK HERE FOR CUMULATIVE MEMBERSHIP DATA	TOTAL FAMILY UNIT MEMBERS	291
CLUB CANCELLED	18		15	
OTHER	248		FAMILY MEMBERS PAYING HALF DUES	151
TOTAL	279			